

RoHS COMPLIANT

mDP-M-BO-V1A

1. Description:


mDP-M-BO-V1A is a simple mini Displayport Male plug breakout board. It brings all 20 pins of a mini Displayport Male plug to screw terminal blocks or headers for easy testing, prototyping and breadboard connection. For breadboard connections, user can use the two 10pin headers on both sides of the breakout board to connect to the front end of the breadboard for a steady connection.

2. Features:

- All 20 pins of a mini Displayport Male plug brought out to headers or screw terminal blocks
- Various connecting method chosen by users.
- 2 mounting holes with 2mm diameter hole size
- 1.0"(25.4mm)X1.0"(25.4mm) board dimensions

3. Parts:

- 1) 1pc X mDP-M-BO-V1A PCB
- 2) 1pc X mini Displayport Male plug
- 3) 2pc X 10pin 0.1"(2.54mm) spacing terminal block
- 4) 1pc X 20pin 0.1"(2.54mm) header






Figure 1: Parts inside the kit (Note: the module is not assembled, user can decide which connector to use on the module.)




Figure 2: Example of connecting the mDP-M-BO-V1A on a breadboard










Figure 3: mDP-M-BO-V1A with headers

Figure 4: mDP-M-BO-V1A with terminal blocks




Figure 5: Solid Mounting on prototype PCB

Related product from eLabGuy:



mDP-M-BO-V1AS



mDP-M-BO-V1AV